



Available in a wide range of styles and formats, our stylish aluminium entrance door system is suitable for both light and medium-duty use.

Designed with security and flexibility front of mind, every door in the range is available in single and double configurations making them ideal for almost any application.

## DESIGN FEATURES

- > Certified under the Secured By Design scheme
- > Tested to PAS 24
- Multi-point locking mechanism
- Cloaking feature on slave door conceals lock and prevents any access to locking points
- > Eurogroove hardware fitting
- Security feature includes anti-lift feature built into the hinge

## OPTIONS

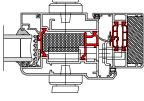
- ) Glazing 24mm 40mm
- 58mm or 70mm frame depth to accommodate varying types of applications
- ) Low threshold option
- Available in a range of single or dual colour and anodised finishes
- Available for new build or refurbishment projects
- Available in single or double door configuration

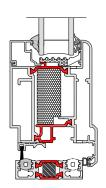


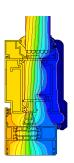
ALUK.CO.UK

▶ 58BD HI LOW THRESHOLD

58BD HI THERMAL PROFILE







	Single Open-In	Single Open-Out	Double Open-In	Double Open-Out
Performance*and accreditat	ions			
U-Value (Double Glazing) (Ug: 1.0 W/m²K)	1.3 W/m²K	1.3 W/m²K	1.3 W/m²K	1.3 W/m²K
U-Value (Triple Glazing) (Ug: 0.7 W/m²K)	1.1 W/m²K	1.1 W/m²K	1.1 W/m²K	1.1 W/m²K
Air Permeability	Class 4 (600 Pa)	Class 4 (600 Pa)	Class 3 (600 Pa)	Class 3 (600 Pa
Water Tightness	Class 3a (100 Pa)	Class 7a (300 Pa)	Class 7a (300 Pa)	Class 9a (600 Pa)
Wind Resistance	Class A3 (1200 Pa)	Class AE2400 (2400 Pa)	Class A3 (1200 Pa)	Class A4 (1600 Pa)
Building Regulations Part L Compliant	~	~	~	~
Building Regulations Part M Compliant	~	~	~	~
Security	PAS 24 & SBD			
Durability EN1191 Category	50,000 Cycles	50,000 Cycles	50,000 Cycles	50,000 Cycles
3rd Party Certification Q-Mark	✓	✓	~	<b>✓</b>
System				
Depth	58mm - 70mm	58mm - 70mm	58mm - 70mm	58mm - 70mn
Size and weight limits				
Maximum Door Size (mm)	1200w x 2400h	1200w x 2400h	2400w x 2400h	2400w x 2400h
Maximum Door Weight	3 Hinges 67.5kg 4 Hinges 90kg			
Glazing				
Glazing Thickness	24mm-40mm	24mm-40mm	24mm-40mm	24mm-40mm
System Features				
Single Colour	<b>✓</b>	✓	<b>~</b>	✓
Dual Colour	✓	<b>✓</b>	~	✓
Textured Finish	✓	✓	~	✓
Anodised Finish	✓	✓	✓	✓
Thermally Broken	<b>✓</b>	~	~	✓
Sightline (Head)	129.5mm	129.5mm	129.5mm	129.5mm
Low Threshold Sightline (Cill)	lllmm	lllmm	lllmm	lllmm
Sightline (Jamb)	129.5mm	129.5mm	129.5mm	129.5mm
Sightline (Meeting Stile)	n/a	n/a	209.5mm	209.5mm
Panel Door	✓	✓	✓	✓
Multi-Point Locking	✓	✓		
Barrel Hinges	✓	✓	<b>✓</b>	✓

## CONFIGURATIONS





\* Performance data based on CEN size for Building Regulations. For full test performance details please contact Technical Services. AluK recommends checking all system performance for any scheme prior to use.